

Industrial robotics_palletizing robots



They will give your business a lift. KUKA robots for palletizing applications with payloads from 40 kg to 1,300 kg

High speed – with an extremely large work envelope, minimum interference contours and maximum robustness: KUKA palletizing robots embody all that is needed for perfect automation. KUKA covers the payload range from 40 kg to 1,300 kg with an unparalleled variety of robots.

All KUKA palletizing robots are specially designed for demanding palletizing and depalletizing tasks. The result is short cycle times and increased throughput combined with low space requirements and high cost-effectiveness.

To find out more about KUKA robots for palletizing applications, scan this QR code with your smartphone.

Г



Palletizing of bread crates with the KR 180 PA



Palletizing of beverages

Handling of concrete blocks with the KR 1000 titan

Palletizing of starch sacks with the KR QUANTEC PA



The new pace of palletizing

KUKA robots for palletizing applications

Product overview

Robot		KR 40 PA		
	KR QUANTEC PA	KR 120 R3200 PA	KR 180 R3200 PA	KR 240 R3200 PA
		KR 300-2 PA	KR 470-2 PA	
		KR 700 PA		
	KR titan PA	KR 1000 L950 titan PA	KR 1000 1300 titan PA	
Controller		KR C4, KR C4 extended		
Teach pendant		KUKA smartPAD		

_Streamlined



Reach / Payload

Reacii / Payloau					
3,600 mm				н	
3,400 mm					
3,200 mm				G	I
3,000 mm	В	CDE	F		
2,800 mm					
2,600 mm					
2,400 mm					
2,000 mm	А				
	150 kg	300 kg	600 kg	900 kg	1,300 kg

KUKA palletizing robots – fast, reliable and versatile

With KUKA you get the fastest palletizing robot on the market and benefit from the largest product range around: with payloads from 40 kg right up to 1,300 kg and reaches of up to 3,601 mm, the perfect solution is assured for even the strictest requirements.

The models of the energy-efficient KR QUANTEC series meet all the needs of futureoriented automation with minimized space requirements, short cycles, maximum availability, and reduced operating costs. With their streamlined design, they can reach stack heights of over 2,500 mm and a hollow shaft with a diameter of 60 mm allows protected routing of the energy supply.

The compact palletizing robot KR 40 PA stands out for its low weight. Other KUKA palletizing robots such as the KR QUANTEC palletizing robots, the KR 300-2 PA, and KR 470-2 PA, impress with their high speed. Higher payloads are lifted effort-lessly by the KR 700 PA making it perfect for palletizing whole layers. In the heavy duty category the KR titan PA is the undisputed champion, capable of lifting well over 1,000 kg and placing it exactly at the target position.

A	KR 40 PA
В	KR 120 R3200 PA
С	KR 180 R3200 PA
D	KR 240 R3200 PA
E	KR 300-2 PA
F	KR 470-2 PA
G	KR 700 PA
Н	KR 1000 L950 titan F

KR 1000 1300 titan PA



KR 40 PA



KR QUANTEC PA – the most compact specialists for high payloads

Fast. The reduced weight of the KR 40 PA makes it extremely fast, resulting in drastically shortened cycle times. A working speed of up to 56 cycles per minute is possible while still maintaining maximum precision.

Long reach. KUKA palletizers boast outstanding reach. The KR 40 PA has a reach of 2,091 mm. Its 4-axis kinematic system enables pallets to be stacked up to 1.6 m high.

Streamlined. The minimized interference contour of the KR 40 PA is due to its streamlined base frame and small footprint, together with the integrated energy supply system (control cable, bus cable and air).

Low maintenance. In the development of the robot priority was given to the low wear and maximum ease of servicing of all components.

KR 40 PA	KR 40 PA
Max. reach	2,091 mm
Rated payload	40 kg
Rated suppl. load, arm / link arm / rot. column	20 kg / – / –
Rated total load	110 kg
Pose repeatability	±0.05 mm
Number of axes	4
Mounting position	Floor
Variant	-
Robot footprint	850 mm x 950 mm
Weight (excluding controller), approx.	695 kg

Axis data/

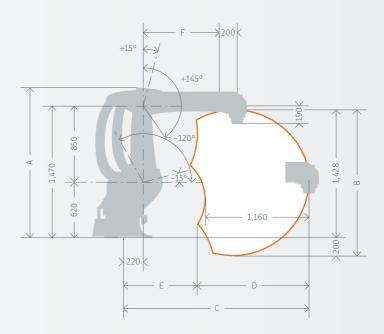
Range of motion	
Axis 1 (A1)	+/-183°
Axis 2 (A2)	-15°/-120°
Axis 3 (A3)	+15°/+145°
Axis 6 (A6)	+/-350°

Operating conditions

Ambient temperature	0 °C to +55 °C
Protection rating	
Protection rating of robot in standard variant	IP 65
Controller	KR C4
Teach pendant	KUKA smartPAD



Work envelope ¹	Dimensions A	Dimensions B	Dimensions C
KR 40 PA	1,675 mm	1,628 mm	2,091 mm



Cycle time


KR 40 PA (125 / 500 / 600; 30 kg payload)

125 mm

¹ Relative to intersection of axes 4/5

Dimensions C	Dimensions D	Dimensions E	Dimensions F	Volume
2,091 mm	1,240 mm	851 mm	850 mm	12.6 m ³





KR QUANTEC PA

Fast. Faster, more precise and more powerful than any other palletizing robot in this class with unprecedented results.

Powerful. The streamlined weight-saving design allows greater dynamic performance, shorter cycle times, and higher throughput.

Compact. The KR QUANTEC robots are the most compact in their class with unrivaled power density, reach, and payload.

Optimized for the application. Specially designed for demanding palletizing tasks. Power and dynamic performance for problem-free stacking of multiple pallets to a great height.

Cost-efficient. Thanks to the streamlined base frame and small footprint a minimum of shop space is required.

KR QUANTEC PA	KR 240 R3200 PA	KR 180 R3200 PA	KR 120 R3200 PA
Max. reach	3,195 mm	3,195 mm	3,195 mm
Rated payload	240 kg	180 kg	120 kg
Rated suppl. load, arm / link arm / rot. column	50 kg / – / –	50 kg / – / –	50 kg / – / –
Rated total load	290 kg	230 kg	170 kg
Pose repeatability	±0.06 mm	±0.06 mm	±0.06 mm
Number of axes	4	4	4
Hollow shaft in the wrist flange	60 mm	60 mm	60 mm
Mounting position	Floor	Floor	Floor
Variant	Arctic, <mark>но</mark>	Arctic, HO	Arctic, HO
Robot footprint	830 mm x 830 mm	830 mm x 830 mm	830 mm x 830 mm
Weight (excluding controller), approx.	1,103 kg	1,093 kg	1,075 kg

Axis data / Range of motion

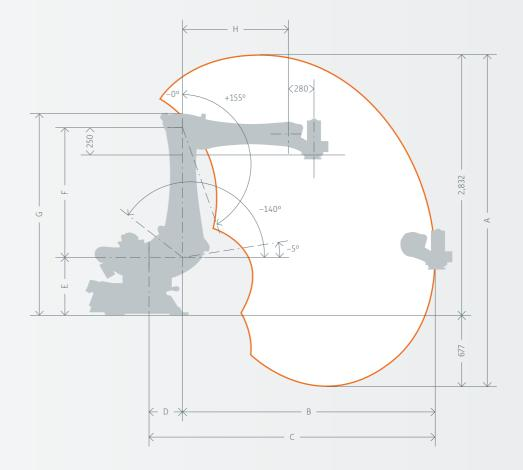
hange er metien	
Axis 1 (A1)	+/-185°
Axis 2 (A2)	-5°/-140°
Axis 3 (A3)	0°/+155°
Axis 6 (A6)	+/-350°

Operating conditions

Ambient temperature, robot	0 °C to +55 °C
Ambient temperature, Arctic	-30 °C to +5 °C
Protection rating	
Protection rating of robot in standard variant	IP 65
Controller	KR C4
Teach pendant	KUKA smartPAD



Work envelope ¹	Dimensions A	Dimensions B	Dimensions C	Dimensions D	Dimensions E	Dimensions F	Dimensions G	Dimensions H	Volume
KR 240 R3200 PA	3,509 mm	2,845 mm	3,195 mm	350 mm	675 mm	1,350 mm	2,215 mm	1,220 mm	77.9 m ³
KR 180 R3200 PA	3,509 mm	2,845 mm	3,195 mm	350 mm	675 mm	1,350 mm	2,215 mm	1,220 mm	77.9 m ³
KR 120 R3200 PA	3,509 mm	2,845 mm	3,195 mm	350 mm	675 mm	1,350 mm	2,215 mm	1,220 mm	77.9 m ³



Cycle time

KR 240 R3200 PA (400/2,000/400; 240 kg payload; 50 kg supplementary load) KR 180 R3200 PA (400/2,000/400; 180 kg payload; 50 kg supplementary load) KR 120 R3200 PA (400/2,000/400; 120 kg payload; 50 kg supplementary load)

$\left(\right)$	R 400 mm		
<			 2,000 m

но Food-compatible lubricants

25.6 cycles / min 27.6 cycles / min 29.1 cycles / min

	R 400 mm
nm	>

KR 470-2 PA / KR 300-2 PA

Fast. Ideally suited to high-speed tasks in the heavy-duty category with compact design and low weight.

Spacious. No other hollow-shaft design offers more space with an opening of 60 mm. This allows all common types of dress packages to be routed in the protected interior of the arm with easy access for quick exchange when necessary.

Maintenance-friendly. The design of the KR 300-2 PA and KR 470-2 PA enables extremely long maintenance intervals. It is protected against dust and water spray to conform to protection rating IP 65.

Long reach. Reaches of up to 3,150 mm make it possible to implement a wide variety of applications and to make efficient use of the available space with the utmost precision while carrying payloads of up to 300 kg or 470 kg.

KR QUANTEC PA	KR 470-2 PA	KR 300-2 PA
Max. reach	3,150 mm	3,150 mm
Rated payload	470 kg	300 kg
Rated suppl. load, arm / link arm / rot. column	50 kg / – / –	50 kg / – / –
Rated total load	520 kg	350 kg
Pose repeatability	±0.08 mm	±0.08 mm
Number of axes	4	4
Hollow shaft in the wrist flange	60 mm	60 mm
Mounting position	Floor	Floor
Variant	-	-
Robot footprint	1,042 mm x 1,042 mm	1,042 mm x 1,042 mm
Weight (excluding controller), approx.	2,150 kg	2,150 kg

Axis data / Range of motion

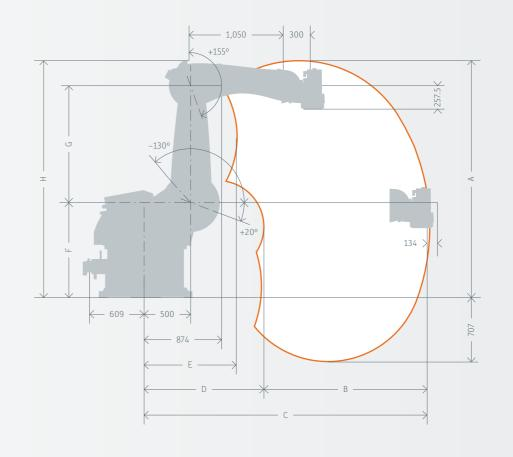
Axis 1 (A1)	+/-185°
Axis 2 (A2)	+20°/-130°
Axis 3 (A3)	+155°/0°
Axis 6 (A6)	+/-350°

Operating conditions

Ambient temperature	0 °C to +55 °C
Protection rating	
0	
Protection rating of robot in standard variant	IP 65
Controller	KR C4
Teach pendant	KUKA smartPAD



Work envelope ¹	Dimensions A	Dimensions B	Dimensions C	Dimensions D	Dimensions E	Dimensions F	Dimensions G	Dimensions H	Volume
KR 470-2 PA	2,612 mm	1,835 mm	3,150 mm	1,315 mm	1,014 mm	1,045 mm	1,300 mm	2,630 mm	73.5 m ³
KR 300-2 PA	2,612 mm	1,835 mm	3,150 mm	1,315 mm	1,014 mm	1,045 mm	1,300 mm	2,630 mm	73.5 m ³



Cycle time

KR 470-2 PA (400 / 2,000 / 400; 470 kg payload; 50 kg supplementary load) KR 300-2 PA (400 / 2,000 / 400; 300 kg payload; 50 kg supplementary load)

R 400 mm		
		2.000

17.8 cycles / min 22.6 cycles / min



KR 700 PA

Fast. Low weight with powerful motors and gear units make the KR 700 PA a real high-speed champion.

Long reach. With a maximum reach of 3,320 mm the KR 700 PA can be perfectly adapted to the individual application.

Spacious. No other hollow-shaft design offers more space with an opening of 60 mm. This allows all common types of dress packages to be routed in the protected interior of the arm with easy access for quick exchange when necessary.

Maintenance-friendly. The design of the KR 700 PA enables extremely long maintenance intervals. It is protected against dust and water spray to conform to protection rating IP 65.

KR QUANTEC PA	KR 700 PA
Max. reach	3,320 mm
Rated payload	700 kg
Rated suppl. load, arm / link arm / rot. column	50 kg / – / –
Rated total load	750 kg
Pose repeatability	±0.08 mm
Number of axes	4
Hollow shaft in the wrist flange	60 mm
Mounting position	Floor
Variant	Arctic
Robot footprint	1,000 mm x 1,000 mm
Weight (excluding controller), approx.	2,850 kg

Axis data / Range of motion

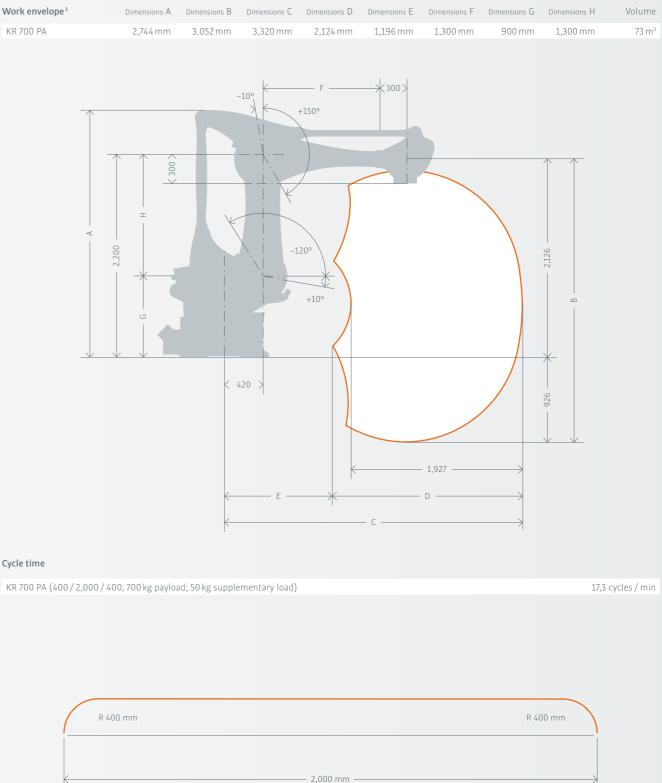
Axis 1 (A1)	+/-185°
Axis 2 (A2)	+10°/-120°
Axis 3 (A3)	+150°/-10°
Axis 6 (A6)	+/-350°

Operating conditions

Ambient temperature, robot	0 °C to +55 °C
Ambient temperature, Arctic	-30 °C to +5 °C
Protection rating	
Protection rating of robot in standard variant	IP 65
Controller	KR C4
Teach pendant	KUKA smartPAD



Work envelope ¹	Dimensions A	Dimensions B	Dimensions C	Dimensior
KR 700 PA	2,744 mm	3,052 mm	3,320 mm	2,124 r



Cycle time

R 400 mm	
	2,000 m
	2,000 m

KR titan PA

Efficient. No other robot offers a weight-to-payload ratio that can compare with that of the KR titan PA.

Strong. The KR titan PA is the world's first robot for payloads up to 1,300 kg with excellent dynamic performance and short cycle times.

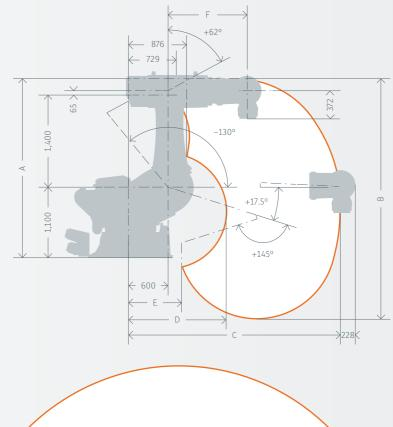
Compact. Thanks to its compact design the KR titan PA is easy to integrate.

Space-optimized. The low interference contour extends the usable work envelope.

Long reach. The long arm of the KR titan PA reaches up to 3,601 mm. This opens up new workspace for efficient applications.



Work envelope ¹	Dimensions A	Dimensions B	Dimensions C	Dimensions D	Dimensions E	Dimensions F	Volume
KR 1000 1300 titan PA	2,749 mm	2,937 mm	3,202 mm	2,937 mm	2,937 mm	2,937 mm	102.5 m ³
KR 1000 L950 titan PA	2,937 mm	4,231 mm	3,601 mm	1,579 mm	1,301 mm	1,600 mm	69.5 m ³



3,202 mm 1,300 kg 100 kg / – / – 1,350 kg	100 kg / – / –
100 kg / - / -	100 kg / - / -
0, ,	0, ,
1.350 kg	1.0001
_,	1,000 kg
±0.01 mm	±0.01mm
4	4
Floor	Floor
-	-
00 mm x 1,500 mm	1,300 mm x 1,500 mm
4,690 kg	4,740 kg
	4 Floor – 00 mm x 1,500 mm

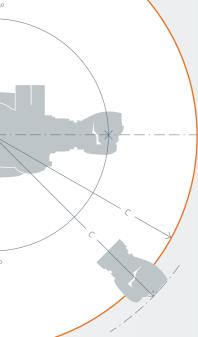
Axis data / Range of motion		Speed with rated payload 1,300 kg	Speed with rated payload 950 kg
Axis 1 (A1)	+/-150°	58°/s	58°/s
Axis 2 (A2)	+17.5°/-130°	50°/s	50°/s
Axis 3 (A3)	+62°/+145°	50°/s	50°/s
Axis 6 (A6)	+/-350°	72°/s	72°/s

Operating conditions

Ambient temperature	+10 °C to +55 °C
Protection rating	
Protection rating of robot in standard variant	IP 65
Controller	KR C4 extended
Teach pendant	KUKA smartPAD

-150°

 $^{\scriptscriptstyle 1}$ Relative to intersection of axes 4 / 5





Faster as a team

No matter which robot you opt for, KUKA offers you the matching system components. KUKA robots embody all the essential characteristics of future-oriented robot technology. KUKA robots are more reliable and more flexible than ever with the ability to master heavy loads and long reaches with extreme precision. Thanks to an outstanding availability of nearly 100%, KUKA robots make your automation processes easier than ever before.



Safer as a team

KR C4 – the control system of the future. More powerful and safer, with more flexibility. Its open architecture can manage all kinematic systems and even complete production lines. The KR C4 provides a firm foundation for the automation of tomorrow. This significantly reduces your costs in automation for integration and maintenance. At the same time the longterm efficiency and flexibility of the systems are increased. The KR C4 gives you the necessary openness to meet the requirements of tomorrow's markets.



Simpler as a team

The simplest way of operating robots. Touch display. Graphics support. Flexible interaction. The large touch display of the every task. KUKA function and technology packages breathe KUKA smartPAD allows operation of both robots and entire life into the KUKA robots. They enable them to carry out systems, all visually represented on the screen. The display particular industry-specific functions within an automation adapts to show the user only those operator control elements solution. Gluing, moving, machining, measuring, handling that are needed at any given moment. Attention is always or working together with humans or other synchronized focused on what is important, allowing users to work more robots: KUKA function and technology packages make intuitively, quickly, easily and efficiently. automation easy.

99.995% availability

Robust and low on maintenance, this unbeatable team works nonstop on your success.



More versatile as a team

An optimally prepared, efficient software solution for

KR C4 The control system of the future

More powerful, safer, more flexible, and more intelligent. The KR C4 has been created for the automation of today and tomorrow. Thanks to its open architecture it is a master of simple integration. It can communicate in a wide range of programming languages and is ideally suited to the control of KUKA manipulators. It can carry out a vast range of tasks, be used for robots of all payload categories, and control entire production lines. With the KR C4 all integrated controllers, SafetyControl, RobotControl, MotionControl, and LogicControl have a joint database and infrastructure for maximum performance, scalability, and flexibility.

_±0.002 sec I / O response time





The passive heat exchange system, with separate air circulation in the inner and outer zones of the controller, allows low-maintenance operation even in dusty environments. Entirely without filter mats.

Increased system

availability through systematic reduction

of hardware, cables

Allrounder. Safety, Robot, Logic and MotionControl – the KR C4 combines everything in a single controller allowing effortless control of the entire system.

Universal application. The open architecture of the KR C4 can control not only KUKA robots but also external axes – for maximum flexibility, scalability, performance and openness, in minimum space.

For all payloads. The KR C4 is the uniform controller for all KUKA robots, ranging from the low to high payload range categories.

Communication talent. In addition to its own robot language KRL, the KR C4 understands the language of the CNC machining world (G-code) and the language of PLCs, enabling it to communicate directly with your Siemens[®] or Rockwell[®] controller.

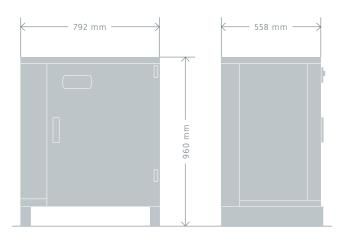
Robust. The consistent choice of durable components and well-designed cabinet ensure long-term, reliable operation, even in extreme conditions.

±0.002 sec I / O response time. Secure data exchange measured in milliseconds forms the basis for new safety concepts in human-machine cooperation.

Energy-efficient. The new energy management system allows the energy consumption of the controller to be reduced by up to 95%¹ in standby mode. The improved cooling concept, combined with a temperature-controlled fan, further reduces the power dissipation of the controller, while making operation considerably quieter.



Industrial robotics_palletizing robots



KR C4 controller

Dimensions (H x W x D)	960 x 792 x 558 mm
Processor	Multi-core technology
Hard drive	SSD
Interface	USB3.0, GbE, DVI-D, DisplayPort
Number of axes (max.)	9
Protection rating	IP 54
Weight	150 kg

Power supply connection

Mains frequency	49 to 61 Hz
Rated supply voltage	AC 3 x 208 V to 3 x 575 V
w/o transformer	AC 3 x 380 / 400 / 440 / 480 V
Permissible tolerance of rated voltage	-10 to +10%
Mains-side fusing	min. 3 x 25 A slow-blowing, max. 3 x 32 A slow-blowing

Operating conditions

Ambient temperature	+5 °C to +45 °C
Ambient temperature with cooling unit	optionally to +50 °C

KUKA smartPAD – next generation The operation of robots reinvented

Touch display. Graphics support. Flexible interaction. The more diverse the robots' abilities become, the greater the importance of intuitive user interfaces for their operation. The KUKA smartPAD was designed to master even complex tasks easily. It can be deployed universally for all payload categories and is easy to handle thanks to its large touch display and ergonomic design. Intelligent, interactive dialogs provide the user with those operator control elements that are currently required. This makes work faster, more efficient and smarter all-round.

_State-of-the-art hardware

_Ergonomic 6D mouse





_Comfortable, relaxed handling

_For left- and right-handed operation



Simple, intuitive operator control via touch display

Ergonomic 6D mouse

Integrated protectors offer the greatest possible protection in the event of falling. The scratch-resistant display and the IP 54 protection rating enable operation in harsh industrial environments.

Comfortable, relaxed handling. The new KUKA smartPAD features impressively pleasant handling. Straps and handgrips that can be used with both hands greatly simplify operator control. An optional shoulder strap enables work without tiring the operator – particularly during time-intensive projects.

State-of-the-art hardware. Thanks to the latest hardware, the KUKA smartPAD impresses with strong performance. Two easily accessible USB ports enable direct saving and loading of application programs and connection of other supported USB devices.

Simple robot jogging with the ergonomic 6D mouse. It offers intuitive jogging and reorientation of the robot in three or six degrees of freedom.

Efficient operation with brilliant, capacitive touch display. Inputs are made quickly and easily via the 8.4" screen.

Elements for ergonomic left- and right-handed operation and a service flap for simple cable exchange round off the user-friendly design of the KUKA smartPAD.





Two easily accessible USB ports

KUKA smartPAD teach pendant

Display	scratch-resistant industrial touch display
Display size	8.4"
Dimensions (H x W x D)	292 mm x 247 mm x 63 mm
Weight	1,100 g





KUKA function and technology packages for the KR C4

KUKA function and technology packages help you to solve specific automation tasks efficiently with minimum programming. KUKA's portfolio of software solutions cover nearly all common areas of application. Using these packages our KUKA system partners implement tailored solutions to meet every customer requirement.



KUKA function and technology packages

KUKA.WorkVisual	Engineering environment for all KUKA robots for system configuration, programming, data backup, diagnosis, and more.
KUKA.Load	Supports the evaluation of the load on a KUKA robot or the selection of a suitable robot for a given load.
KUKA.UserTech	Fast programming of motion and program sequences using freely definable buttons, input masks and parameter lists.
KUKA.ExpertTech	Faster, simpler programming even for non-experts in KRL code via menu-guided command selection.
KUKA.HMI Zenon	Creation of customized, application-specific user interfaces for visualization and operator control without programming knowledge. Display and operation using the touch display and keys of the KUKA smartPAD.
KUKA.RemoteView	Allows remote access to the robot via a secure Internet connection, thereby offering the possibility of remote diagnosis or start-up support.
KUKA.VirtualRemotePendant	Allows the use of EtherNet communication to run the user interface of the KUKA smartPAD on an external PC and to operate the robot.
KUKA.RobotSensorInterface	Supports simple and flexible interfacing with sensors in the KR C4. It is also possible to integrate a number of channels with hard real-time requirements.
KUKA.VisionTech	Onboard vision system including image processing, camera and sensors. Extensive configuration options enable the flexible use of the robot in an unstructured environment.
KUKA.ConveyorTech	Organizes the cooperation of robots and conveyors. Allows efficient, dynamic handling of parts, even for complex applications.
KUKA.ForceTorqueControl	Takes account of process forces and torques exerted on the workpiece during machining, and controls and adjusts these as specified in the program sequence. In applications such as grinding, polishing, bending or even assembly, this technology package is an indispensable help.
KUKA.SafeOperation	Flexible programming of safe cooperation between humans and machines. Definition of safe workspaces velocities, envelopes around robot tools, and cooperation with the operator.
KUKA.SafeRangeMonitoring	Beginners' tool for limiting and monitoring the safety and work areas of the robot. The monitoring and limitation of statically defined axis ranges creates an adequate degree of work safety for many applications.
KUKA.FlexPal	This software package can be used to configure packing patterns, slipsheet stations, palletizing tasks as well as multiple pickup and palletizing stations in an easy and user-friendly manner. If desired, it provide full access to even the smallest detail.

KUKA function and technology packages

KUKA.Sim

KUKA.Gripper & SpotTech	Programming of grippers and
KUKA.ArcTech	For rapid start-up and simple packages, in combination with
KUKA.LaserTech	A modular, time-saving and e welding. Both applications ca workpiece needs to be clamp
KUKA.ServoGun	Enables the operation of electronal additional software options a
KUKA.GlueTech	Enables user-friendly program application of support seams
KUKA.RoboTeam	Coordinates and enables the for working together on a mo
KUKA.EtherNet KRL	Makes it possible to exchang function here both as a client
KUKA.OPC-Server	Basic technology for standard time information streams. Id
KUKA.PLC Multiprog	Programming environment for the functionality of the KR Co cells and applications.
KUKA.PLC ProConOS	Runtime system of the KUKA run directly on the KR C4, with of variables such as axis posi
KUKA.PLC mxA	Allows direct commanding an etc.). The user thus requires n
KUKA.CNC	Complete software-based CN the robot controller. This turn supported processes.
KIIKA Sim	The simulation programs of l

The simulation programs of KUKA.Sim allow robotic cells to be planned with true-to-life accuracy.

d weld guns via easy-to-use inline forms for many industrial applications. e programming of arc welding applications. The complete portfolio of option th sensors and sequence control, enables arc welding at the highest level. easy-to-operate programming support package for laser cutting and laser an be executed using the same robot – giving maximum flexibility as the ped only once.

ctric motor-driven spot weld guns with the KUKA robot controller. Various llow e.g. the elimination of mechanical gun compensation and other functions. mming of dispensing applications such as bonding, seam sealing or ns using inline forms on the KUKA robot controller.

high-precision interaction of a team of robots for handling a shared load or oving workpiece.

ge data with external computers via the EtherNet interface. The robot can nt and as a server.

rdized data exchange between robots and external controllers for non-realdeal for interfacing with external visualization and MES systems.

for an extremely fast Soft PLC conforming to the IEC61131 standard. Expands 4 and offers virtually unlimited openness in the programming of automation

A.PLC Multiprog Soft PLC. PLC programs created with KUKA.Multiprog are ith full access to the entire I/O system of the robot. Reading and processing sitions and velocity via function blocks.

and positioning of the robot by external controllers (Siemens[®], Rockwell[®], no knowledge of robot programming in the KUKA-specific robot language KRL. NC implementation for execution of machine tool code (G-code) directly on ns the robot, with its accuracy and stiffness, into a machining center for path-



You

7

www.kuka.com/contacts

www.facebook.com/KUKA.Robotics

www.youtube.com/kukarobotgroup

Twitter: @kuka_roboticsEN

Details provided about the properties and usability of the products are purely for information purposes and do not constitute a guarantee of these characteristics. The extent of goods delivered is determined by the subject matter of the specific contract. No liability accepted for errors or omissions. Subject to technical alterations. © 2018 KUKA